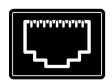
WALL Quickstart Guide

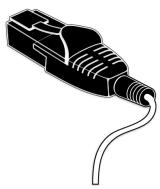




Connect your Wall

Plug-in your Wall unit and connect it to the network







Find your unit

Identify the Wall unit you want on the network & select it via the Stem ecosystem platform







Name your unit

Give your Wall unit a name (Ex. Medium Conference Room -Wall 1)

Please name your unit
Typical name might relate to the location of the device
ex. Room 304, Table Unit A

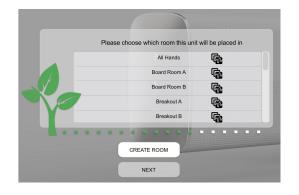
DEVICE NAME





Give it a home

Create a new room or choose which room this unit will be placed in via the Stem ecosystem platform



Need some help?

Email: customerservice@stemaudio.com

Telephone: (949) 877-STEM (7836)

Product User Manuals: stemaudio.com/manuals

